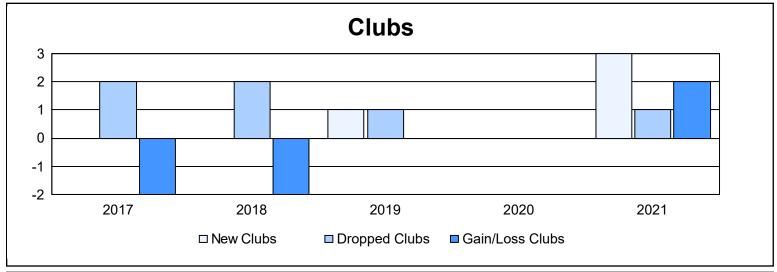
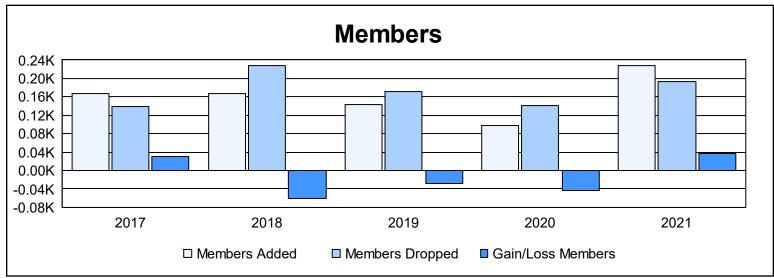
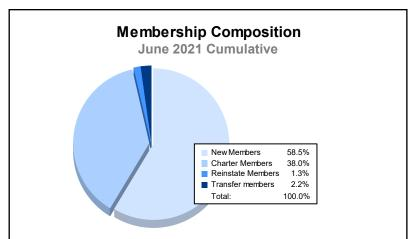
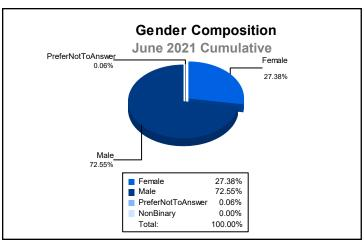
District 5 SKS As of June 2021 Cumulative

Year	New Clubs	Dropped Clubs	Gain/ Loss Clubs	New Members	Charter Members	Reinstate Members	Transfer Members	Total Member Added	Total Members Dropped	Gain/ Loss Members
2016-2017	0	2	-2	153	5	4	6	168	138	30
2017-2018	0	2	-2	145	0	16	7	168	228	-60
2018-2019	1	1	0	115	24	3	1	143	172	-29
2019-2020	0	0	0	89	0	2	7	98	141	-43
2020-2021	3	1	2	134	87	3	5	229	193	36
Average	1	1	0	127	23	6	5	161	174	-13









MBR0065 Page 2 of 2 5/10/2022 2:54:53AM